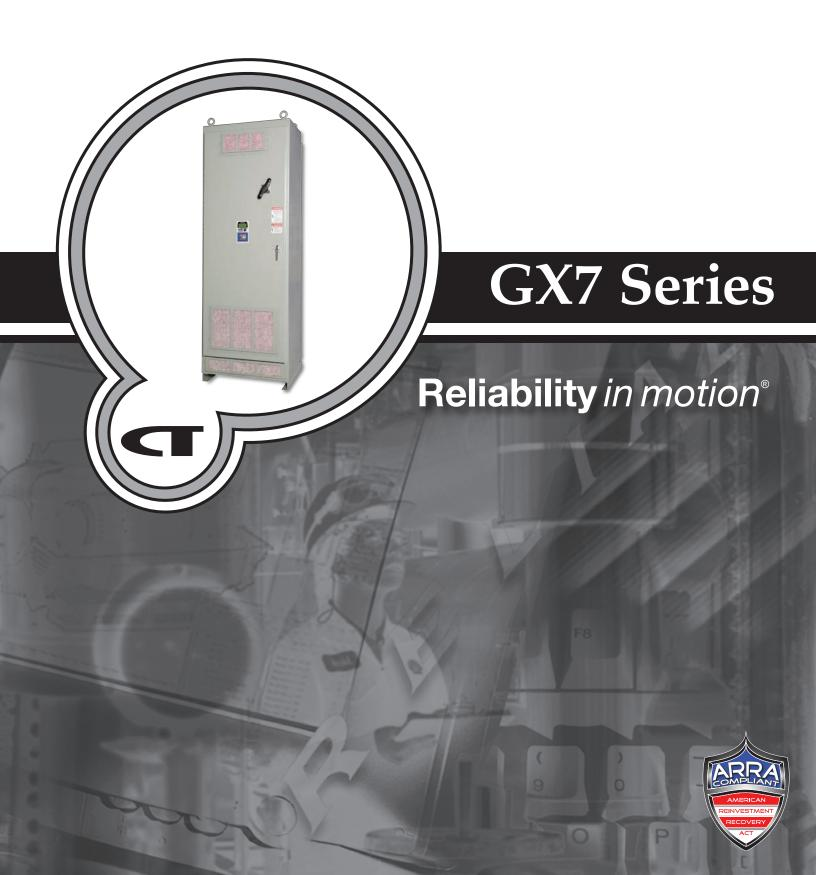
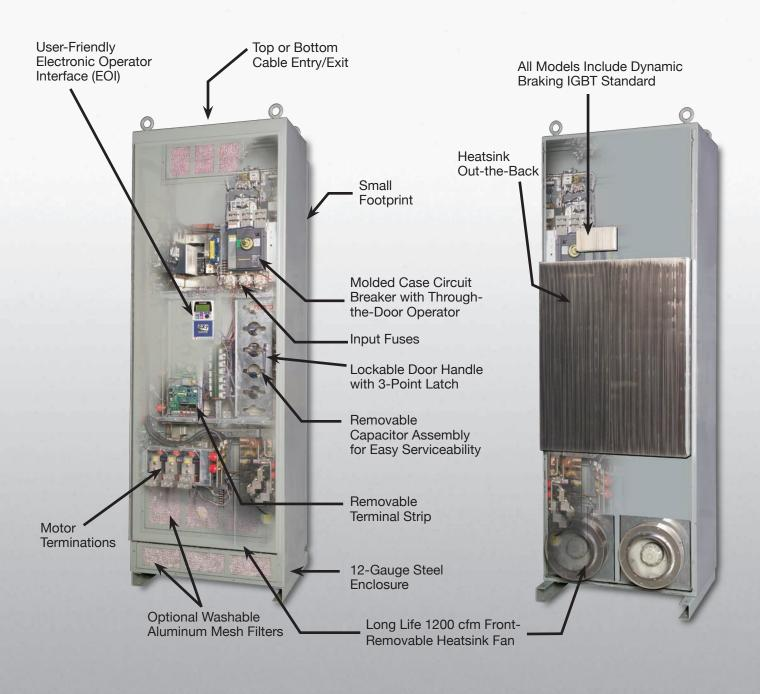


ADJUSTABLE SPEED DRIVES



Toshiba GX7

Toshiba's GX7 Series PWM adjustable speed drive is a severe duty drive built to handle all conventional applications in the industry, ranging from the simplest to the most complex. The GX7 Series offers flux-vector technology with or without encoder feedback. This drive maintains astoundingly tight control over both torque and speed with the industry's most user-friendly operator interface. The GX7 is designed to handle the most extreme conditions, continuing the G-Series tradition of delivering a robust performance platform.



Industrial Solutions

Small Footprint

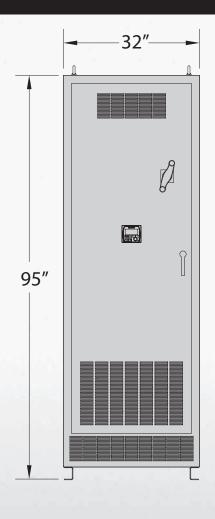
Today, the high cost of real estate and space constraints in existing facilities make size an important factor in drive selection. Toshiba responds with the GX7. The GX7 provides proper cooling of internal electronic components to ensure optimum performance and durability even in a small footprint enclosure.

- 500 to 800 HP; Only 32 Inches Wide
- 95 Inches High and 30.5 Inches Deep
- Saves Real Estate on New Designs
- Easy Replacement for Dated Drives in Existing Facilities

Industrially Hardened

The GX7 Series has the highest overload capability available for a 600 V, 500 HP and above drive. Rated at 110% continuous current, 130% up to 120 seconds, the GX7 can withstand load conditions that would cause other drives to fail.

The GX7 is ready for continuous, trouble-free operation in the most demanding manufacturing environments. In addition, it is designed for an operating environment of -10 to 40°C at elevations of -1000 to 1000 meters.





Variety of Communication Options

In the fast-paced manufacturing world, coordinated systems require drive-to-drive or drive-to-control system communication. Toshiba's GX7 comes standard with RS232/485 and TTL communication ports. In addition to the standard communications features, Toshiba offers a number of popular industrial communication protocol options including: Modbus RTU, Modbus Plus, Ethernet IP, Profibus DP, DeviceNet and Johnson Controls Metasys N2.

Proven Technology

Advanced Electronic Operator Interface

The GX7's Electronic Operator Interface (EOI) features a multi-line, graphics-capable, plain English, back-lit LCD. The EOI is so intuitive that the manual is usually unneeded to make setting adjustments. The GX7 has menu-driven programming as well as direct access to the parameters. A high reliability rotary encoder makes programming easy. Startup Wizard helps facilitate initial programming.

Configurables

- Easy to Remote-Mount the Display (up to 1000 Feet)
- Real-Time Clock Option (Stores up to 100 Past Faults with Date and Time Stamp)
- Graphics-Capable LCD to Aid in Diagnostics
- · Flash-Upgradeable EOI Software
- Help from Toshiba Customizing Application-Specific Wizards



Standard Keypad Design for Low Voltage and Medium Voltage Drives

Monitor Software

The free monitor software allows the user to monitor and control critical operational parameters using serial communication. The software contains real-time graphing, a very useful tool for data analysis which allows files and tables to be created with the software from the obtained data.

Process Control

The built-in Proportional/Integral/Derivative (PID) control loop provides regulation of many processes without the need for external devices. Deviation limits, online switching, and delay filtering functions are included to enhance the flexibility and reliability of PID process control.

Meets or Exceeds Your Specifications

GX7 Specifications

	Standard Specifications
Item	·
Voltage Class	600 VAC
Maximum HP	500 HP 600 HP 700 HP 800 HP
Drive Rating (A)	481 A 601 A 698 A 770 A
Dimensions	95"H x 32"W x 30.5"D
	Power Requirements
Output Frequency	0 to 299 Hz
Control Power	DC Bus Control Power
Tolerance	Voltage: ±10%; Frequency: ±2%
	Control Specifications
Control Method	Sine Wave PWM System; Flux Field Current Vector Control
V/Hz Control	Constant Torque, Variable Torque, Open-Loop Vector, Auto or Manual Torque Boost, 5-Point V/Hz Custom Curves
Overload Rating	130% for 120 Seconds; 110% Continuous
Frequency Setting	Rotary Encoder Integrated into EOI, 0 to 10 V, ±10 V, 4 to 20 mA, Binary Input, Motorized Potentiometer Input
Frequency Precision	Analog Input: ±0.2% of Maximum Output Frequency; Digital Input: ±0.01% of Maximum Output Frequency
Frequency Resolution	Panel Operation: 0.01 Hz; Analog Input 10 to 12-Bit A to D Converter: 0.1 Hz
Acceleration / Deceleration	0.1 to 6000 Seconds
Speed Regulation	Up to 0.1%; 60:1 Speed Range
Torque Setting	±250% of the Rated Torque Proportional Gain, Integral Gain, Feedback Settings Upper/Lower Deviation Limits, Feedback Source Delay Filter, Feedback Settings
Set Point Control (PID)	Differential Gain
Analog Inputs	Four Programmable: (1) 4 to 20 mA, (1) 0 to 10 V, (1) -10 to +10 V, (1) 1 to 10kΩ Potentiometer Connection
Analog Outputs	Two Programmable to 31 Functions
Discrete Inputs	Eight Programmable to 67 Functions; Expandable to N-Value
Output Contacts	Three Output Terminals, Programmable to 52 Functions; Form C Contacts Rated 250 V AC, Two Amps Inductive
Signal Isolation	Available Three-Channel Signal Isolation for AM/FM Outputs and II Terminal Input, Rated at 750 V
Power Terminals	Input (L1, L2, L3) Output (T1, T2, T3) DCL (PO, PA), DBR (PA, PB), DCBUS (PA, PC)
Control Board Communication Ports	RS232/485 and TTL Ports Standard
Data Transmission	Profibus, DeviceNet, Modbus RTU, Modbus+, Metasys, Ethernet (Some Devices are External)
Main Protective	
Functions	Current Limit, Overcurrent, Overvoltage, Undervoltage, Load-Side Short Circuit, Load-Side Ground Fault, Armature Short; Overtorqu ASD Overload, Motor Overload, Heatsink Overheat, Open Output Phase, Loss of Feedback, CPU Error, Communications Error
Soft Stall	Automatic Load Reduction Control During Overload
Retry	Can Automatically Clear Fault Upon Trip; Programmable to 10 Tries with up to 10 Seconds Between Tries
Restart	Restart into a Rotating Motor
	Interface
LCD/EOI (Liquid Crystal Display/Electronic Operator Interface)	Backlit LCD Display; Ability to Display Multiple Parameters on One Screen; Keypad may be Operated from External Power Source; Software is Flash Upgradeable; Includes Multi-Function Rotary Encoder
LED Indicators	Run (Red)/Stop (Green), Remote/Local (Green), DC Bus Charge Indication (Red)
Keys	Local/Remote, Monitor/Program, Run, Enter, ESC, Stop/Reset, Up, Down
Monitoring	Main Display Shows Two Monitored Items Continuously, or Scrolls Up to 40 Items
Selectable Display Units	User-Selectable and Configurable along with Scaling Factor Multiplier; Voltage Display Selectable: Volts or %; Current Display Selectable: Amps or %.
EOI Communication Ports	RS232/485 and TTL Ports Standard
Remote-Mount Display	Remote Mountable Up to 1000 Feet
	Construction
Enclosure Panel Construction	NEMA 1, IP20, Gasketed and Filtered
Cooling	Free-Standing, Front-Maintenance Type, Top or Bottom Access for Motor and Power Cables Forced-Air Cooled Top-Mounted Fans may be Removed During Shipment or Installation
Color	ANSI-61 Gray
	Ambient Conditions
Ambient Temperature	-10 to 40°C (-14 to 104°F)
Humidity	Max. 95% (Non-Condensing)
Altitude	1000 Meters (3300 Feet) Above Sea Level or Less
Installation	Indoor, No Direct Sunlight, Protect from Corrosive Gases and/or Explosive Gases
	Standards
Electrical Compliance	NEC, ANSI

TOSHIBA INTERNATIONAL CORPORATION



information on Toshiba products and services.

Customer Support Services

Toshiba offers 24 hour service nationwide. For assistance of any type, call: 1-800-231-1412.

ADJUSTABLE SPEED DRIVES CONTROLS MOTORS UPS INSTRUMENTATION PLC

COSHIBA

Available Through:

TOSHIBA INTERNATIONAL CORPORATION

INDUSTRIAL DIVISION

13131 West Little York Road, Houston, Texas 77041 Tel 713/466-0277 Fax 713/466-8773 US 800/231-1412 Canada 800/872-2192 Mexico 01/800/527-1204 www.toshiba.com/ind Copyright 1/2008

